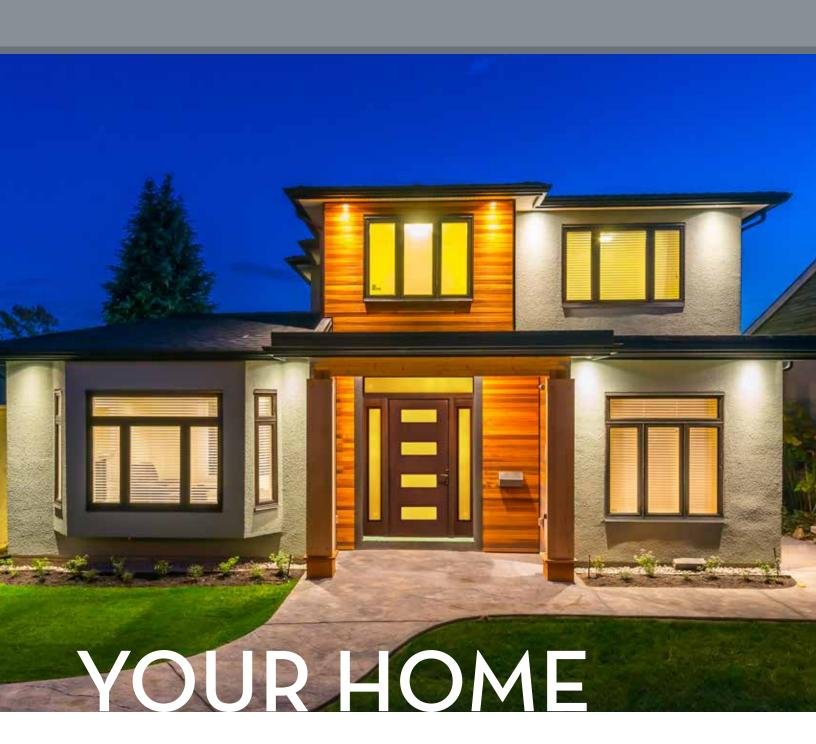


# DOORLITE COLLECTION

www.trimlite.com



Homes come in every shape, size and design. So, whether your home is old or new, big or small, Contemporary or Colonial, finding a glass style that compliments what you have is important.

Our designers understand this. They have created designs that are simple to intricate, clear to obscure. This is where solid metals, textured and beveled glass come together to create true works of art. Everyone is different and so are our designs.

Let Trimlite help you create a front entrance that will be the focal point of your home and a true reflection of your taste and style. So now, it's your time to choose.




# TABLE OF CONTENTS

Adelaide	Patina	20-21	Royston	Patina	34
Artisan	Patina	24-25	Star	Brass and Zinc	41
Auburn	Patina	35	Sullivan	Sandblast	12
Canterbury	Patina	18-19	Verona	Forged Iron	39
Everton	Patina and Zinc	36-37	Waterton	Patina	13
Granville	Patina	11	Privacy Guide		4-5
Harlow	Patina	26-27	Specifications		6-7
Hollister	Patina	16-17	Solution Series		42-45
Lexington	Patina	32-33	Retro Series		46-49
Madison	Castlite Glass	29	Internal Blinds	Raise, Lower and Tilt	50-51
Modena	Patina and Zinc	14-15	Venting		52-53
Narrows	Patina	10	Clear One Lite	s	54
Niagara	Brass, Patina and Zinc	28	Internal Grids		55
Perimeter	Sandblast	8-9	Mix and Match		56
Pinehurst	Forged Iron	38	Frame Profiles		57
Riverton	V-Groove	40	Size Specificati	ons	58

## PRIVACY GUIDE

Trimlite offers an extensive line of designs to choose from and the degree of openness or obscurity varies considerably. To help your decision making process we have photographed each design under controlled circumstances so that you can see the difference. With each picture, we have included a number which represents the 'Privacy Level' for that particular design. This number will be referenced on the individual product page as well. Note: this 'guide' is subjective. It should only be used when comparing Trimlite designs.

B: BRASS FI: FORGED IRON P: PATINA Z:ZINC











#### **PRIVACY**

#### **COMPLETELY CLEAR** Objects can be clearly seen

through the glass from the opposite side.

**DIFFUSED/DISTORTED** 

Objects are distorted, but can still be detected from the opposite side.

#### COMPLETELY OPAQUE

Only light will travel through from the opposite side.



Narrows P10 | P



Niagara P28 | B.P.Z 7



Perimeter P8



Pinehurst P38 | FI



Riverton P4O





Star P41 | B.Z



Sullivan P12

Please Note: Due to ongoing product development Trimlite reserves the right to make changes in design, materials and specifications without notice. Please

Doorlites featured in either smooth (white), woodgrain (stained), or fir (stained) fiberglass doors. Some exceptions apply. Door slabs supplied by Plastpro, inc., a leading manufacturer of fiberglass door products. Contact your dealer for a complete list of Plastpro

contact your dealer for more information.



Waterton P13 | P



plastpro™

products available in your area.

Know The Beauty of Innovation

DOORLITES | TRIMLITE 5

## **SPECIFICATIONS**

#### CONSTRUCTION

- Handcrafted, our decorative glass panels stay true to their stained glass roots.
- Our selection of premium art glass and bevels, which makes our designs come to life, are hand cut and fitted. Careful consideration is given to choosing textures, complementing elements are crucial to a design's given appeal.
- Using solid metals, where all of the joints are soldered by hand, ensures the panels will be strong enough to withstand daily use.
- Once assembled, the panel undergoes a thorough cleaning and inspection process. This attention to detail is our assurance of quality to you.

#### **GLASS VARIATION**

Decorative pattern glass is handmade. Through this process, slight imperfections or discolourations are inherent characteristics of all handcrafted glass. Bubbles or seeds, slight surface flaws and subtle variations in textures vary depending on the pattern. Some glass patterns, like Swirl and Drawn, are more likely to have these inclusions. They are not considered defects.



Swirl Glass Detail



Drawn Glass Detail

#### **CAMING OPTIONS**

Hand soldered metals in 3 finishes. See individual product pages for availability.



**Brass Caming**Subtle gloss finish that defines luxury and style.



**Patina Caming**Black satin finish offers
a rustic or antique look to
your home.



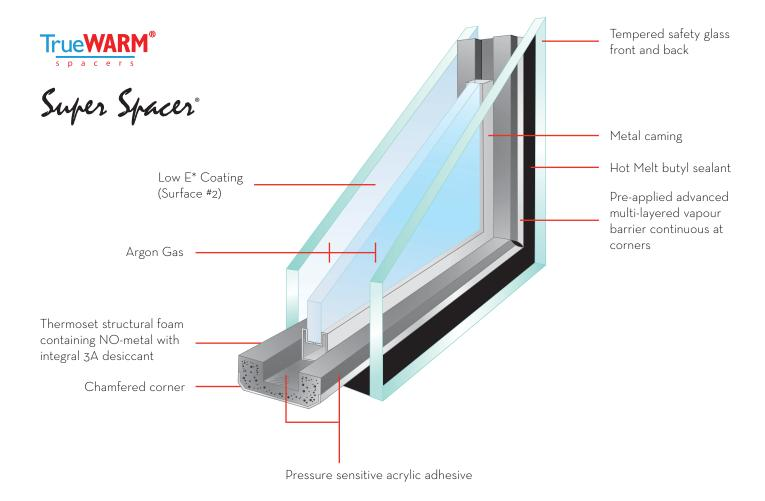
**Zinc Caming**Brushed chrome appearance brings a contemporary look to your entrance.

#### **INSULATING SYSTEM**

All Trimlite Decorative Doorlites are made with Super Spacer® Cushion Edge™, a flexible, U-shaped, silicone foam tape product used to wrap around and cushion our center decorative panel. Featuring a vapor barrier backing, the product used in combination with Hot Melt butyl, provides a superior Warm-Edge seal.

#### PERFORMANCE FEATURES

- Warm-Edge Benefits: Superior silicone foam insulation, low thermal conductivity
- Silicone Foam Features: Excellent UV resistance and extreme temperature performance
- Dual-Seal Performance: Chamfered corners for increased sealant depth
- Tempered Safety Glass for your piece of mind
- Low E\* with Argon Gas for your comfort



All Trimlite Doorlites are certified by the National Accreditation and Management Institute, Inc. (NAMI).

All Trimlite products are energy tested. Consult your dealer for specific energy ratings.

Warranties: Our products are covered by separate limited warranties. Please contact your dealer for more information.

SuperSpacer®, TrueWarm® and Cushion Edge™ are all registered trademarks of QUANNEX BUILDING PRODUCTS.

\*Our doorlites are available with Low E and Argon. However, some exceptions may apply. Contact your dealer for more details.

#### **Perimeter**





<sup>\*</sup> Shown in the Plastpro Craftsman 6 Panel fiberglass. Only available in  $2/10 \& 3/0 \times 6/8$ . Not available in steel. Optional matching Dentil Shelf available.

 $<sup>^{**}</sup>$  Shown in the Plastpro Shaker 3 Panel fiberglass door. Available in 2/8, 2/10 & 3/0 x 6/8

#### Narrows







0836 / 2236 / 0836



<sup>\*\*</sup> Shown in the Plastpro Craftsman 6 Panel fiberglass. Only available in 2/10 & 3/0 x 6/8. Not available in steel. Optional matching Dentil Shelf available.


#### Granville




0848 / 2248 / 0848



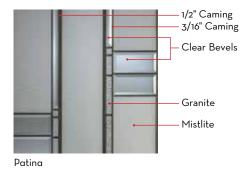
0836 / 2236 / 0836



O764 / 2264 / O764 with Transom









Privacy Guide. See pages 4 and 5.

<sup>\*</sup> Shown in the Plastpro Shaker 3 panel fiberglass door. Available in 2/8,  $2/10 & 3/0 \times 6/8$ .


### Sullivan







0848 / 2248 / 0848






#### Waterton



0848 / 2248 / 0848



O836 / 2236 / O836





0764 / 2208 / 0764

Waterton	0836	2236	0848	2248	0764	2264	2208
Patina	-	-	•	-	-		-

NOTE: Transom and custom sidelites are available. Contact your local dealer for more information.



• Privacy Guide. See pages 4 and 5.

<sup>†</sup>Swirl glass often contains small bubbles/surface imperfections. They are not considered defects. See page 6 for more information.




#### Modena





2236 / 2236 Zinc



O764 / 2215 Patina (x3)

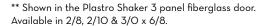


2515\* / O764 Patina



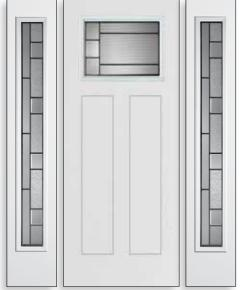
O848 / 2248 / O848 with Transom Zinc








Mainlites and Sidelites are reversible. Simply rotate the insert to create the look that works for you.



O764 / 2215\*\* / O764 Patina






Privacy Guide. See pages 4 and 5.

### Hollister









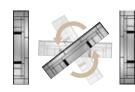
2215\*\*



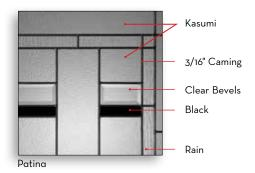
0764 / 2215\* / 0764



O836 / 2236 / O836



Sidelites are reversible. Simply rotate the insert to create the look that works for you.



PRIVACY


Privacy Guide. See pages 4 and 5.



O848 / 2248 / O848 with Transom

- \* Shown in the Plastpro Shaker 3 panel fiberglass door. Available in 2/8, 2/10 & 3/0 x 6/8.
- \*\* Shown in Plastpro Fir Shaker 3 panel fibreglass door. Available in 2/8, 2/10 & 3/0 x 6/8.

## Canterbury









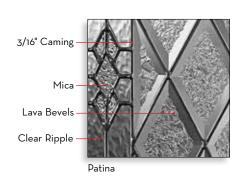
O836 / 2236 / O836

2210C

0848/ 2248 / 0848









### Adelaide













2515\* / 0764



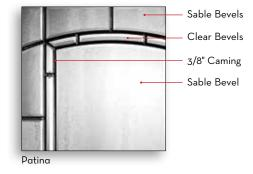
0848 / 2248 / 0848



2210C



O764 / 2264 / O764 with Transom





Privacy Guide. See pages 4 and 5.

- $^{\ast}$  Shown in the Plastpro Craftsman 6 panel fiberglass door. Only available in  $2/10 \& 3/0 \times 6/8$ . Not available in steel. Optional matching Dentil Shelf available.
- $\ensuremath{^{**}}$  Shown as The Plastpro Fir Shaker 3 panel fiberglass door. Available in 2/8, 2/10 &  $3/0 \times 6/8$ .





#### Artisan









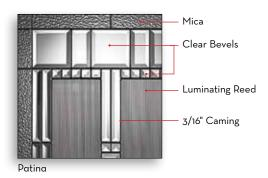


O848 / 2248 / O848 with Transom

- $^{\ast}$  Shown in the Plastpro Craftsman 6 panel fiberglass door. Only available in 2/10 & 3/0 x 6/8. Not available in steel. Optional matching Dentil Shelf available.
- $\ensuremath{^{**}}$  Shown in the Plastpro  $\,$  Shaker 3 panel fiberglass door. Available in 2/8, 2/10 & 3/0 x 6/8.



O880 / 2280 / O880 (8ft entry)





• Privacy Guide. See pages 4 and 5.





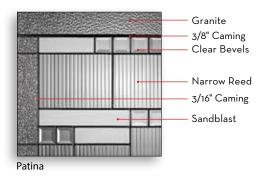


O764 / 2264 / O764 with Transom

- \* Shown in the Plastpro Craftsman 6 panel fiberglass door. Only available in 2/10 & 3/0 x 6/8. Not available in steel. Optional matching Dentil Shelf available.
- \*\* Shown in the Plastpro Shaker 3 panel fiberglass door. Available in 2/8, 2/10 & 3/0  $\times$  6/8.



2248 / 2248





Privacy Guide. See pages 4 and 5.

## Harlow



## Niagara



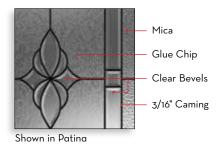






221OSB Patina

O836 / 2236 Brass



	0718	0836	2236	0848	2248	0764	1842OV	2210SB	
Brass									
Patina	•	•	•	•	•	•	•	•	
Zinc									
NOTE: Transom and custom sidelites are available. Contact your local dealer for more information.									



## Madison



O836 / 2236 / O836



0848 / 2248 / 0848



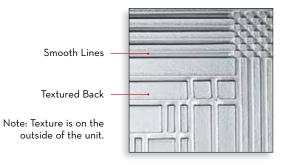
0764 / 2264 / 0764



Madison	0836	2236	0848	2248	0764	2264			
Castlite									
NOTE: Transom and custom sidelites are not available for this design.									




Privacy Guide. See pages 4 and 5.







▲ Glass: Everton O764 / 842RD / O764 Patina Door: Steel, not available in fiberglass Sidelite: Steel, not available in fiberglass





## Lexington



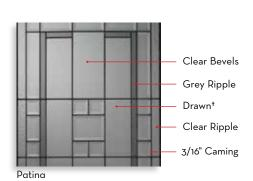















• Privacy Guide. See pages 4 and 5.



O764 / 2515\* / O764 with Transom

- \* Shown in the Plastpro Craftsman 6 panel fiberglass door. Only available in  $2/10 \& 3/0 \times 6/8$ . Not available in steel. Optional matching Dentil Shelf available.
- \*\* Shown in the Plastpro Shaker 3 panel fiberglass door. Available in 2/8, 2/10 & 3/0 x 6/8.
- <sup>†</sup> Drawn glass often contains surface imperfections. They are not considered defects. Seee page 6 for more information.

#### Royston







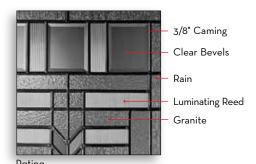


O848 / 2248 / O848



- Privacy Guide. See pages 4 and 5.
- $^{*}$  Shown in the Plastpro Craftsman 6 panel fiberglass door. Only available in 2/10 & 3/0 x 6/8. Not available in steel. Optional matching Dentil Shelf available.
- \*\* Shown in the Plastpro Shaker 3 panel fiberglass door. Available in 2/8,  $2/10 & 3/0 \times 6/8$ .

Royston	0836	2236	0848	2248	0764	2264	2208	2215	2515
Patina	-	-	-	-		-		-	-
NOTE: Transcer and sustain sidelites are published. Contest your lead dealer for many information									



#### Auburn









0764 / 2215\*\* / 0764



O836 / 2236 / O836



0764 / 2264 / 0764

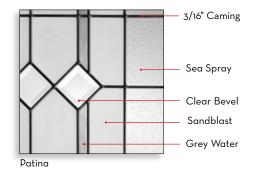


O848 / 2248 / O848 with Transom



- Privacy Guide. See pages 4 and 5.
- $^{\ast}$  Shown in the Plastpro Craftsman 6 panel fiberglass door. Only available in 2/10 & 3/0 x 6/8. Not available in steel. Optional matching Dentil Shelf available.
- \*\* Shown in the Plastpro Shaker 3 panel fiberglass door. Available in 2/8, 2/10 & 3/0 x 6/8

Auburn	0836	2236	0848	2248	0764	2264	2215	2515	2210C
Patina	•	•	•	•	-	•	•	•	-
NOTE: Transom and custom sidelites are available. Contact your local dealer for more information.									



#### **Everton**

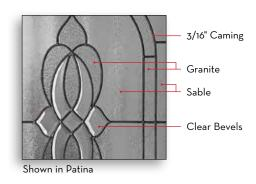




O764 / O842RD\* / O764 Patina




O836 / 2236 / O836 Patina





0848 / 2248 / 0848 Zinc



 $\mbox{O764}\,\slash\,2264\,\slash\,0764$  with Transom Zinc



Privacy Guide. See pages 4 and 5.

<sup>\*</sup>Shown in a steel door, Not available in fiberglass

## **Pinehurst**





0764 / 2064 / 0764 with Transom




0848 / 2248 / 0848

Pinehurst	0848	2248	0764	2064	2264
Forged Iron	-	-	-	-	-
NOTE: Transom an	d custo	m cidalit		,alabla	

Contact your local dealer for more information.



Privacy Guide. See pages 4 and 5.








Mainlites and Sidelites are reversible. Simply rotate the insert to create the look that works for you.

3/8" Round Bar Sandblast



Forged Iron



• Privacy Guide. See pages 4 and 5.

O848 / 2248

PRIVACY



2264 / 0764



2248 / 2248 with Transom

Verona	0848	2248	0764	2264
Forged Iron	•		•	•

NOTE: Transom and custom sidelites are available. Contact your local dealer for more information.


## Riverton



Riverton	0836	2236	0848	2248	0764	2064	2264	2215	2515				
V-Groove													
NOTE: Transom and custom sidelites are not available for this design.													

 $<sup>^{*}</sup>$  Shown in the Plastpro Shaker three panel fiberglass door. Available in 2/8, 2/10 and 3/0 x 6/8.





Shown in Brass

PRIVACY

Privacy Guide. See pages 4 and 5.

Star	0836	2236	0848	2248	0764	1842OV
Brass						
Zinc						

NOTE: Transom and custom sidelites are available. Contact your local dealer for more information.

### **Solution Series**



#### AT THE INTERSECTION OF FORM AND FUNCTION

Thoughtful, clean lines, simple design, and peace of mind. These guiding Solution Series. The Solution Series is perfect when you want the glass

to worry about gaps or screw plugs. Our patented\* technology uses a a powerful bond. The frame is built to resist warping and melting in high heat areas so it can be used with any color finish. Our textured frame

## Solution Series - Product Features



#### PATENTED FRAME DESIGN



#### **PRODUCT FEATURES**

- · Available in White or Tan
- Shaker Style Low Profile
- · No Screws, Plugs, or Holes
- Textured Vertical Grain Pattern
- Patented Frame System
- · Connects Modern, Craftsman, or Mid-Century Architectural Styles
- · Available in 10 sizes -- 0764, 0806, 0808, 0836, 2203, 2208, 2210, 2217, 2215, and 2236. 2215 size also available with 3-Lite and 6-Lite SDL Bars.


#### FRAME DETAIL Side Profile



#### Front Profile

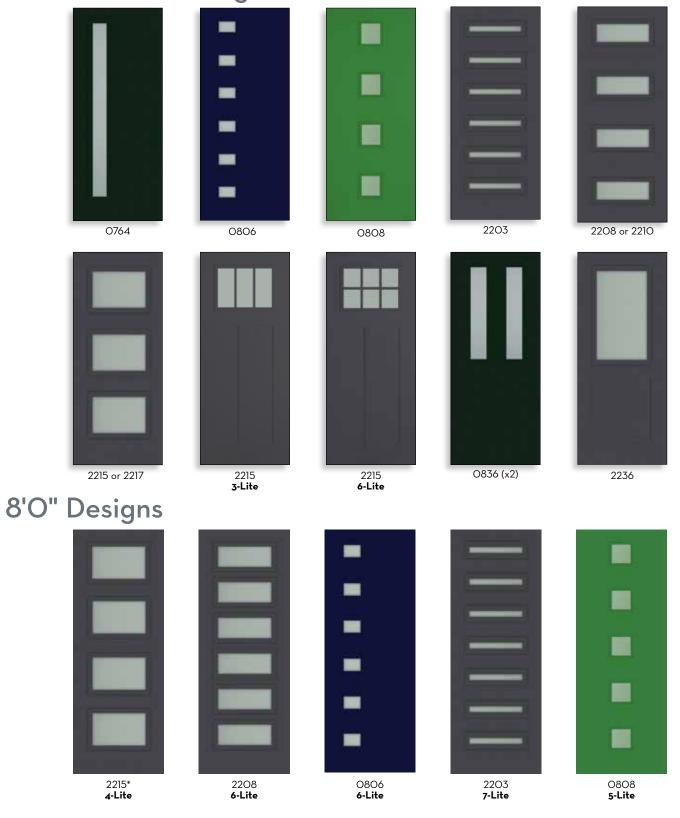


# Solution Series - Glass Options



#### Select from one of our designs, or create your own.

## 6'8" and 7'0" Designs

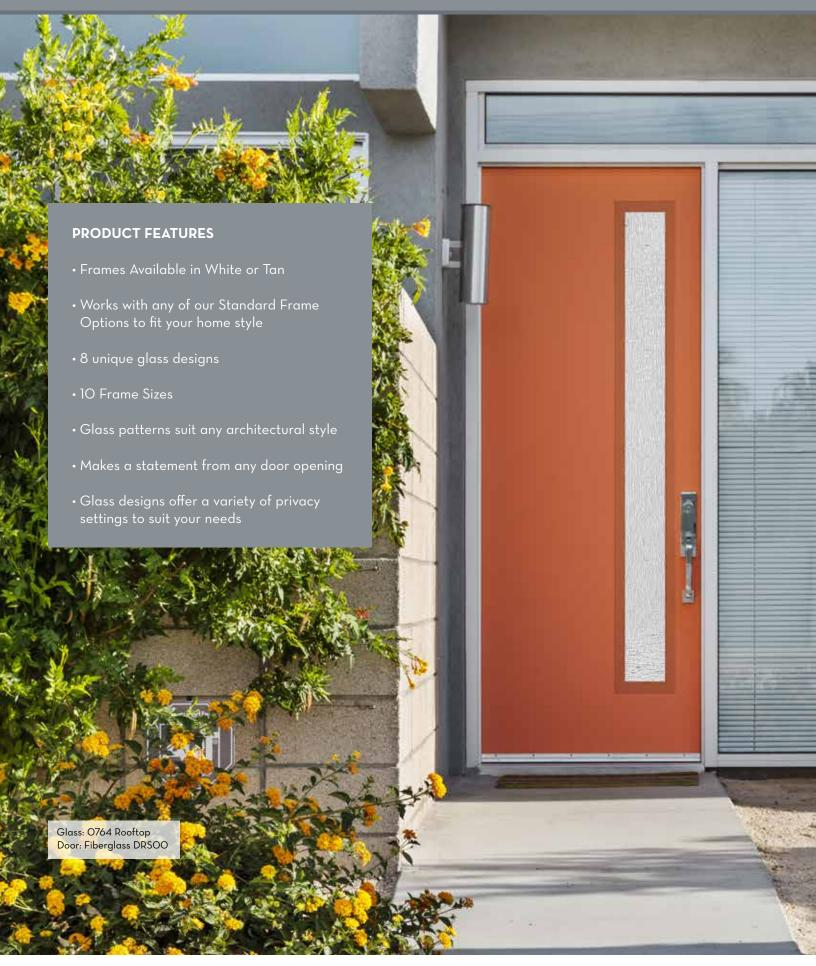


Trimlite offers additional designs in 6'8", 7'0", and 8'0" designs. Contact your dealer for more information.

### **Retro Series**



### **Retro Series - Product Features**



# **Retro Series - Glass Options**











Diffused White Laminate 10 Featuring Laminated Safety Glass



Mistlite 8









Sandblast 9



Screen Dot 9

# Retro Series - Glass Size Options



\* Shown in the Plastpro Craftsman 6 panel fiberglass door. Only available in 2/10 & 3/0 x 6/8. Not available in steel. \*\* Shown in the Plastpro Shaker 3 panel fiberglass door. Available in 2/8, 2/10 & 3/0 x 6/8.

# Internal Blinds Between Glass



### **MAINLITES**











2064 or 2264 2080 or 2280 (8ft entry)


#### **SIDELITES**













#### **BENEFITS**

- Blinds between glass require no dusting
- No exposed cords
- One control system provides raise/lower AND tilt options in one easy operator design
- Available in Low E & Clear Glass\*

<sup>\*</sup>Contact your local dealer for complete list of sizes and glass options available in your area.

# Venting Doorlites - "EZ" LIFT



Our EZ Lift vent incorporates a spring assist, making it very easy to operate. No more bending down. Simply unlock, and adjust.

- All precision injection molded parts
- Spring assist for easy operation
- Maintenance free
- Cam lock for your piece of mind
- Removable screen
- Full half vent for maximum air flow



Locking Latch



Window Handle for Easy Operation







Note: "EZ" Vent only available in sizes shown.

2064

#### HALF VENT







2236 Internal Grid\* 12L



2236\* Rain

- All precision injection molded parts
- Ergonomic handle design combines functionality with a modern look
- Reinforced latch system allows for travel free operation
- Removable screen

\*Note: Contact your dealer for a complete list of grid and glass options available in your area.



#### **VENTING EXTENSIONS**

Now you take our standard half vent and make it into a full view insert by adding our unique Venting Extension.

view doorlite



2064 or 2264 Clear




• Venting in middle of door allows for easier operation

• Extensions interlocks with our 2036 or 2236 creating a full

 No more damaged screens from pets


## Standard Doorlite - One Lites

### **CLEAR ONE LITE**



#### Want privacy in your doorlite... Consider these obscure glass options

NOTE: Obscure options are special order. Please contact your dealer for more information.



### Standard Doorlite - Internal Grids

#### **TRADITIONAL**



2236 9L



0836 3L



2236 91



0848 4L



2248 12L



0764 5L



2064 15L



2264 15L



2215\*\* 3L



2215\*\* 6L



2515\* 3L



2515\* 6L



221OSB 4L



\*\* Shown in the Plastpro Shaker 3 panel fiberglass door. Available in 2/8, 2/10 & 3/0 x 6/8.

#### PRAIRIE



2236 9L



O836 6L



2236 9L



0848 6L



2248 9L



0764 6L



2064 9L



2264 9L

### STANDARD GRIDS

Indicate bar preference when ordering.



5/8" x 1/4" Flat Bar White



5/8" x 5/16" Contour Bar White (Georgian Bar)

### **SPECIAL** ORDER GRIDS

Additional grid options available in various colours, sizes and patterns, contact your dealer for more information



764 / 2064 or 2264 / 764 White Internal Grid

#### Need more performance in your doorlite... Consider Cardinal LoE<sup>2</sup>-272 Glass

Available in the clear and white internal grid options, the insulating value of Cardinal's LoE<sup>2</sup>-272 patented coating is nearly double that of an ordinary insulated glass unit. In winter, LoE2-272 reflects heat back into the room. In summer, it rejects the sun's heat and damaging UV rays. The coating is virtually invisible to the eye yet blocks 84% of the sun's harmful ultraviolet rays. In fact,  $Lo\bar{E}^2$ -272 is the clearest, highest performing glass you can buy.

Some items are special order. For a complete list of sizes, glass and grid options available in your area, contact your dealer for more information.





Design your entrance using the following suggestions as your guide. Contact your dealer for more information.

			CIDELITE OPTIONS
DOOR	SIDELITE OPTIONS	DOOR	SIDELITE OPTIONS
O718	O836 O764	2080 or 2280	O88O
O836×2	O836 O764	2208	O836 O764
2036 or 2236	0836 O764	2215	O764
O848x2	0848 0764	2515	O764
2248	O848 O764	O842RD	O764
0764x2	0764	1842OV	0764
2064 or 2264	0764	221OC	O836 O764
0880x2	O880	221OSB	O836 O764

Indicates an 8-foot High Entrance

**RD**: Round Top **OV**: Oval **SB**: Sunburst Top **C**: Camber Top


#### FRAME OPTIONS

Our complete series of "Elite" frames, whether injection moulded or extruded PVC, all have a matching woodgrain with a low profile.

Our Colonial "Plus" PVC frame profile is raised with a smooth (white) or woodgrain (tan) surface. It also comes with the continuous screw strip cover feature.

Our Mid-Century Modern (MCM) frame profile features a clean, contemporary look. It also comes with the continuous screw strip cover feature.

For a more detailed breakdown of our different frame options, please refer to the following:



ELITE WHITE FRAME - This is our Standard Maintenance Free White Frame (Does not require painting). Specifications as follows:

Construction - Injected Moulded Low Profile

Surface - Woodgrain

Material - White Polypropylene or White PVC

Glazing Material - White foam adhesive on both channels

(frame to glass & frame to door) or rubber gasket (PVC)

Plugs - Used to cover screw holes

NOTE: Oval (2057 OV & 1842 OV) and 2214 frame are raised.



ELITE TAN FRAME - This is our Standard Frame for Painting or Staining. Specifications as follows:

Construction - Injected Moulded Low Profile

Surface - Woodgrain

Material - TAN PC/ABS or Tan PVC

Glazing Material - Foam tape on both channels (black two sided tape frame to

glass & white one sided tape frame to door) or rubber gasket (PVC)

Plugs - Used to cover screw holes

NOTE: Oval (2057 OV & 1842 OV) and 2214 frame are raised.



COLONIAL "PLUS" PVC FRAME - This is our Raised Profile PVC Frame Specifications as follows:

Construction - Extruded Raised Profile w/ mechanical joints (glued)

Surface - Smooth (White) or Woodgrain (Tan)

Material - White PVC (does not require painting) or Tan PVC (for staining or painting)

Glazing Material - Co-Extruded colour matched rubber gasket on both channels

(frame to glass & frame to door)

Strips - Continuous strips to cover screw holes

NOTE: Not available in round tops and ovals.



MCM PVC FRAME - This is our Flat Profile PVC Frame Specifications as follows:

Construction - Extruded Flat Profile w/ mechanical joints (glued)

Surface - Smooth (White)

Material - White PVC (does not require painting)

Glazing Material - Co-Extruded colour matched rubber gasket on both channels

(frame to glass & frame to door)

Strips - Continuous strips to cover screw holes

NOTE: Not available in round tops and ovals.



#### SOLUTION SERIES FRAME - This is our Flat Profile ABS Frame

Specifications as follows:

Construction - Injected Moulded Flat Low Profile

Surface - Woodgrain

Material - White ABS (for painting) or Tan ABC (for staining)

Glazing Material- Foam tape on both channels (black two sided tape frame to

glass & white one sided tape frame to door)

Screwless Frame - No screws, no screw plugs, no screw strips

Sizes - 0764, 0806, 0808, 0836, 2203, 2208, 2210, 2217,

2236, 2215 (1-Lite, 3-Lite, & 6-Lite) Only.

## Size Specifications

Please refer to the following guide to confirm what sizes are available in our different product choices. Contact your dealer for product availability in your area.

	NAME		SIZES																													
		PAGE	0718	0836	2236	0848	2248	0764	2064	2264	2203	9080	0808	2215 (3-lite)	2215 (6-lite)	O880 (8ft)	2280 (8ft)	2208	2210	2217	2215	2515	0842RD	18420V	2210SB	2210C	Transom	Brass	Patina	Zinc	Forged Iron	Privacy
	Adelaide	20		-	-	-	-	-		-											-	-				-	-					8
	Artisan	24		-	-	-	-	-	-	-						-	-					-					-					7
	Auburn	35		-	-	-	-	-		-												-				-	-					7
	Canterbury	18		-		-	-	-		-														-		-						8
	Everton	36		-		-	-	-		-													-	-			-		-	-		7
	Granville	11		-		-	=	=		-											-						-					7
	Harlow	26		-	-	-	-	-		-												-					-		-			8
	Hollister	16		-		-	-	-		-											-						•					7
ES	Lexington	32		-		-	-	-		-								-			-	-					•		-			5
DECO SERIES	Madison	29		-		-	-	-		-																						8
8	Modena	14		-		-	-	-		-												-					-			-		7
DE	Narrows	10		-		-	-	-		-												-					-					8
	Niagara	28	-	=	-	-	=	-																-	-		-	-	-	-		7
	Perimeter	8		=	-	=	=	-	-	-	-							-		-	-						-					8
	Pinehurst	38				-	=	-	-	-																	-				-	9
	Riverton	40		-		-	-	-	-	-											-	-										8
	Royston	34		=	-	=	=	=		=								=			-	-					•		-			8
	Star	41		=		=	=	-																-			-	=		-		4
	Sullivan	12		-		-	-	-	-	-																	•					8
	Verona	39				-	-	-		-																	•				-	9
	Waterton	13		-	-	-	-	-		-								-									•		-			5
	West Coast	*		-		-	=	-																	-		-			-		6
ES	Chords	44,48		-	-	-	-	-	-	-	-	-	-	-	-			-	-	-	-						-					8
SOLUTION / RETRO SERIES	Diffused White Laminate	44, 48		-	-	-	-	-	-	-	-	-	-	-	-			-	-	-	-						-					10
RO	Mistlite	44, 48		-		-	=	-	-	-	-	-	-	-	-			-	-	-							-					8
RET	Narrow Reed	44, 48		-		-	=	-	-	-	-	-	-	-	-			-	-	-							-					8
Z	Rooftop	44, 48		-		-	-	-	-	-		-	-	-	-			-	-	-	•						-					8
9	Sandblast	44, 48		-		-	-	-	-	-		-	-	-	-			-	-	-	•						-					9
J.C.	Sable	44, 48		-		-	=	-	-	-	-	-	-	-	-			-	=	-	•						-					8
SC	Screen Dot	44, 48		-	-	-	-	-	-	-	-	-	-	-	-			-	-	-	-						-					9

<sup>\*</sup>West Coast: Not shown in brochure but available for viewing on our website. Contact your dealer for availability.

Note: Due to ongoing product development we reserve the right to make changes in design, materials and specifications without notice.

Transoms: Are available as special order for Deco Series. Exceptions Noted. Please contact your dealer for more information. Available for all Solutions/Retro Series glass.





### Canada

#### WEST SURREY, BC

**T** 604.533.4111 **TF** 877.533.4111 **F** 604.533.2026

# **EAST**BURLINGTON, ON

T 905.335.1559 TF 888.335.1559 F 905.335.6464 DEALER STAMP

### USA

#### WEST RENTON, WA

**T** 425.251.8685 **TF** 800.929.3371 **F** 604.533.2026

EAST
ASHTABULA, OH
TF 800.929.3371



www.trimlite.com

info@trimlite.com

PRINTED 01-19